PRPS2 antibody

Catalog No: #22246

Description



Orders: order@signalwayantibody.com

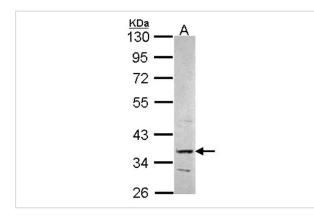
Support: tech@signalwayantibody.com

Product Name	PRPS2 antibody
Host Species	Rabbit
Clonality	Polyclonal
Purification	Purified by antigen-affinity chromatography.
Applications	WB IHC IF
Species Reactivity	Ни
Immunogen Type	Recombinant protein
Immunogen Description	Recombinant protein fragment contain a sequence corresponding to a region within amino acids 1 and 253 of
	PRPS2
Target Name	PRPS2
Other Names	PRS II
Accession No.	Swiss-Prot:P11908Gene ID:5634
Uniprot	P11908
GenelD	5634;
Concentration	0.9mg/ml
Formulation	Supplied in 0.1M Tris-buffered saline with 10% Glycerol (pH7.0). 0.01% Thimerosal was added as a
	preservative.
Storage	Store at -20°C for long term preservation (recommended). Store at 4°C for short term use.

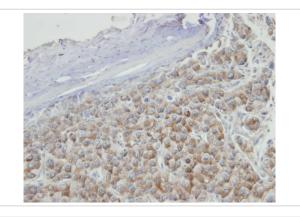
Application Details

Western blotting: 1:500-1:3000 Immunohistochemistry: 1:100-1:500 Immunofluorescence: 1:100-1:200	Predicted MW: 35kd			
	Western blotting: 1:500-1:3000			
Immunofluorescence: 1:100-1:200	Immunohistochemistry: 1:100-1:500			

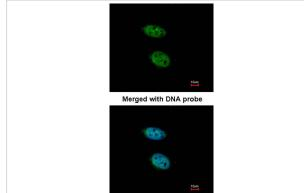
Images



Sample (30 ug of whole cell lysate) A: Hep G2 10% SDS PAGE PRPS2 antibody diluted at 1: 1000



Immunohistochemical analysis of paraffin-embedded Hep3B xenograft, using PRPS2 antibody at 1: 100 dilution.



Immunofluorescence analysis of paraformaldehyde-fixed HeLa, using PRPS2 antibody at 1: 200 dilution.

Note: This product is for in vitro research use only