## PDK1(Ab-241) Antibody

Catalog No: #21005

Package Size: #21005-1 50ul #21005-2 100ul



Orders: order@signalwayantibody.com Support: tech@signalwayantibody.com

$\overline{}$				
	20	$\sim$ rı	m T I	n
	-	ULI	υu	on

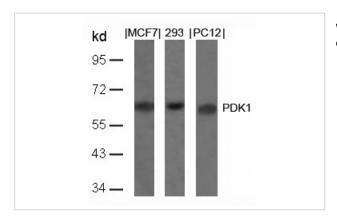
Product Name	PDK1(Ab-241) Antibody	
Host Species	Rabbit	
Clonality	Polyclonal	
Purification	Antibodies were produced by immunizing rabbits with synthetic peptide and KLH conjugates. Antibodies were	
	purified by affinity-chromatography using epitope-specific peptide.	
Applications	WB IHC IF	
Species Reactivity	Hu Ms Rt	
Specificity	The antibody detects endogenous level of total PDK1 protein.	
Immunogen Type	Peptide-KLH	
Immunogen Description	Peptide sequence around aa.239~243 (A-N-S-F-V) derived from Human PDK1.	
Target Name	PDK1	
Other Names	PDPK1, PkB kinase, Protein kinase B kinase, hPDK1, kinase PDK1	
Accession No.	Swiss-Prot: O15530NCBI Protein: NP_002604.1	
Uniprot	O15530	
GeneID	5170;	
Concentration	1.0mg/ml	
Formulation	Supplied at 1.0mg/mL in phosphate buffered saline (without Mg2+ and Ca2+), pH 7.4, 150mM NaCl, 0.02%	
	sodium azide and 50% glycerol.	
Storage	Store at -20°C for long term preservation (recommended). Store at 4°C for short term use.	

## Application Details

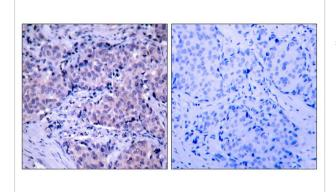
Predicted MW: 63kd

Western blotting: 1:500~1:1000
Immunohistochemistry: 1:50~1:100
Immunofluorescence: 1:100~1:200

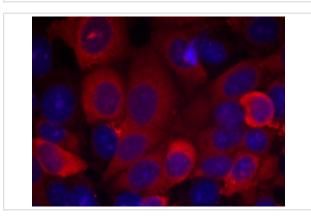
## **Images**



Western blot analysis of extracts from MCF, 293 and PC12 cells using PDK1(Ab-241) Antibody #21005.



Immunohistochemical analysis of paraffin-embedded human breast carcinoma tissue using PDK1(Ab-241) Antibody #21005(left) or the same antibody preincubated with blocking peptide(right).



Immunofluorescence staining of methanol-fixed MCF7 cells using PDK1(Ab-241) Antibody #21005.

## Background

Phosphorylates and activates not only PKB/AKT, but also PKA, PKC-zeta, RPS6KA1 and RPS6KB1. May play a general role in signaling processes and in development

Scheid MP,et al. (2005)Mol Cell Biol; 25(6): 2347-63

Chen H, et al. (2001) Biochemistry; 40(39): 11851-9

Sato S,et al. (2002) J Biol Chem; 277(42): 39360-7

Lim MA, et al.(2003)Proc Natl Acad Sci U S A; 100(24): 14006-11

Beausoleil SA, et al. (2004)Proc Natl Acad Sci U S A; 101(33): 12130-5

Note: This product is for in vitro research use only